NOTICE: This document contains references to Varian. Please note that Varian, Inc. is now part of Agilent Technologies. For more information, go to www.agilent.com/chem.



SH-110 VIBRATION ISOLATION KIT

INSTRUCTION MANUAL

Part No. 699904405 Rev. A April 2008

SH-110 Vibration Isolation Kit

Warranty

officer of Seller.

Products manufactured by Seller are warranted against defects in materials and workmanship for twelve (12) months from date of shipment thereof to Customer, and Seller's liability under valid warranty claims is limited, at the option of Seller, to repair, replacement, or refund an equitable portion of the purchase price of the Product. Items expendable in normal use are not covered by this warranty. All warranty replacement or repair of parts shall be limited to equipment malfunctions which, in the sole opinion of Seller, are due or traceable to defects in original materials or workmanship. All obligations of Seller under this warranty shall cease in the event of abuse, accident, alteration, misuse, or neglect of the equipment. In-warranty repaired or replaced parts are warranted only for the remaining unexpired portion of the original warranty period applicable to the repaired or replaced parts. After expiration of the applicable warranty period, Customer shall be charged at the then current prices for parts, labor, and transportation.

When products are used with toxic chemicals, or in an atmosphere that is dangerous to the health of humans, or is environmentally unsafe, it will be the responsibility of the Customer to have the product cleaned by an independent agency skilled and approved in handling and cleaning contaminated materials before the product will be accepted by Varian, Inc. for repair and/or replacement.

Reasonable care must be used to avoid hazards. Seller expressly disclaims responsibility for loss or damage caused by use of its Products other than in accordance with proper operating procedures.

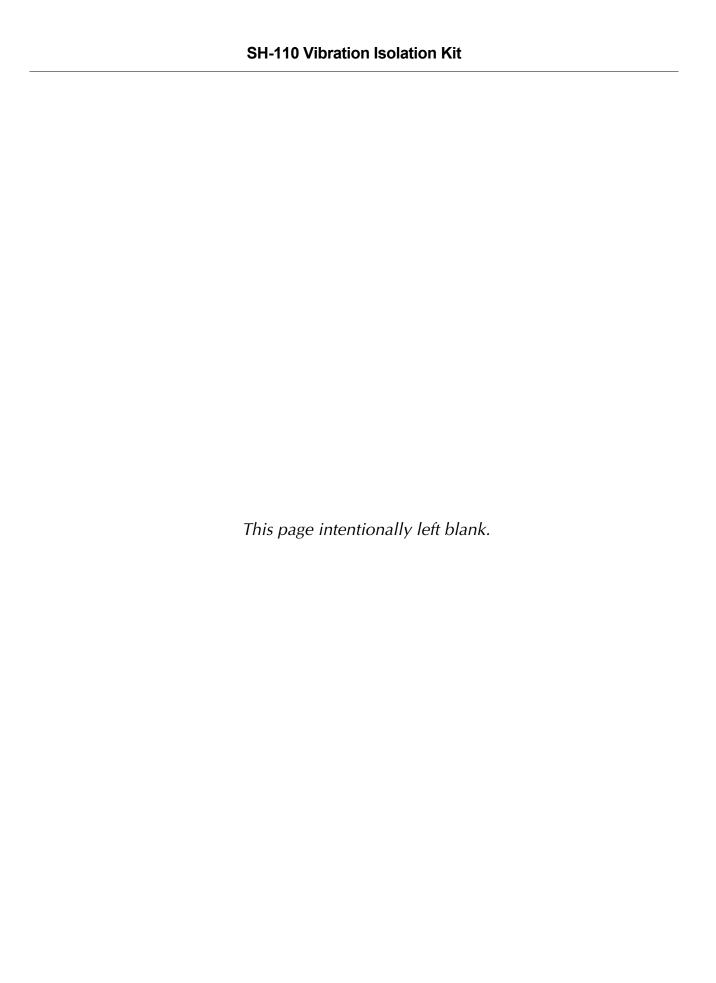
Except as stated herein, Seller makes no warranty, express or implied (either in fact or by operation of law), statutory or otherwise; and, except as stated herein, Seller shall have no liability under any warranty, express or implied (either in fact or by operation of law), statutory or otherwise. Statements made by any person, including representatives of Seller, which are inconsistent or in conflict with the

terms of this warranty shall not be binding upon Seller unless reduced to writing and approved by an

Warranty Replacement and Adjustment

All claims under warranty must be made promptly after occurrence of circumstances giving rise thereto, and must be received within the applicable warranty period by Seller or its authorized representative. Such claims should include the Product serial number, the date of shipment, and a full description of the circumstances giving rise to the claim. Before any Products are returned for repair and/or adjustment, written authorization from Seller or its authorized representative for the return and instructions as to how and where these Products should be returned must be obtained. Any Product returned to Seller for examination shall be prepaid via the means of transportation indicated as acceptable by Seller. Seller reserves the right to reject any warranty claim not promptly reported and any warranty claim on any item that has been altered or has been returned by non-acceptable means of transportation. When any Product is returned for examination and inspection, or for any other reason, Customer shall be responsible for all damage resulting from improper packing or handling, and for loss in transit, notwithstanding any defect or non-conformity in the Product. In all cases, Seller has the sole responsibility for determining the cause and nature of failure, and Seller's determination with regard thereto shall be final.

If it is found that Seller's Product has been returned without cause and is still serviceable, Customer will be notified and the Product returned at its expense; in addition, a charge for testing and examination may be made on Products so returned. 3/1/00



Preface

Documentation Conventions

This manual uses the following documentation conventions:

WARNING



Warnings indicate a particular procedure or practice, which if not followed correctly, could lead to serious injury.

CAUTION



Cautions indicate a particular procedure or practice, which if not followed, could cause damage to the equipment.


NOTE



Notes contain important information.

Before operating or servicing equipment, read and thoroughly understand all operation/ maintenance manuals provided by Vacuum Technologies. Be aware of the hazards associated with this equipment, know how to recognize potentially hazardous conditions, and how to avoid them. Read carefully and strictly observe all cautions and warnings. The consequences of unskilled, improper, or careless operation of the equipment can be serious.

In addition, consult local, state, and national agencies regarding specific requirements and regulations. Address any safety, operation, and/or maintenance questions to your nearest Vacuum Technologies office.



SH-110 Vibration Isolation Kit

Varian's vibration reduction kit for SH-110 scroll pumps significantly reduces vibration levels in all three directions as transmitted to the surface on which a pump sits.

Table 1-1 SH-110 Vibration Isolation Kit, P/N: SH110VIBISOKIT

| Part Name | Qty |
|------------------------------|-----|
| Anti-vibratory mount | 4 |
| Rubber pad | 4 |
| Locknut w/ toothed washer M6 | 4 |

Installation



To ensure proper operation, and to prevent damage, the kit must be installed and operated only as specified.

To install:

- 1. Peel off the protective paper to expose the adhesive layer on the rubber pad, and stick it to the metal bottom of the mount.
- 2. Position the mount with the round surface against the pump base, such that the stud faces up through the base slot while the rubber faces the ground.
- Tighten the M6 lock nut using a 10 mm wrench.
 If the mount has a tendency to rotate, hold the top of the stud with a screwdriver while tightening the locknut.




Figure 1-1 SH-110 Vibration Isolation Kit: Components

The two holes in the mount's flange can also be used to attach the mount to a surface with additional screws (not included in this kit).

NOTE

Anti-vibratory mounts will increase pump height by 0.850" (21.6 mm).

Figure 1-2 shows the kit installed.



Figure 1-2 :SH-110 Vibration Isolation Kit Installed

Figure 1-3 shows the kit dimensions.





Figure 1-3 :Dimensions of SH-110 Anti-Vibratory, Non-skid Mount

Performance

Typical vibration reduction for SH-110, transmitted to a surface the pump sits on, is 73% on average for all three directions.





- 1. Return authorization numbers (RA#) will not be issued for any product until this Certificate is completed and returned to a Varian, Inc. Customer Service Representative.
- 2. Pack goods appropriately and drain all oil from rotary vane and diffusion pumps (for exchanges please use the packing material from the replacement unit), making sure shipment documentation and package label clearly shows assigned Return Authorization Number (RA#) VVT cannot accept any return without such reference.
- 3. Return product(s) to the nearest location:

North and South America

Varian, Inc. 121 Hartwell Ave. Lexington, MA 02421 Fax: (781) 860-9252

CUSTOMER INFORMATION

Europe and Middle East

Varian S.p.A. Via F.lli Varian, 54 10040 Leini (TO) – ITALY Fax: (39) 011 997 9350

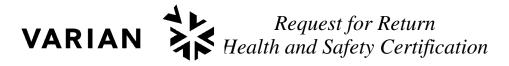
Asia and ROW

Varian Vacuum Technologies Local Office

For a complete list of phone/fax numbers see www.varianinc.com/vacuum

4. If a product is received at Varian, Inc. in a contaminated condition, the customer is held responsible for all costs incurred to ensure the safe handling of the product, and is liable for any harm or injury to Varian, Inc. employees occurring as a result of exposure to toxic or hazardous materials present in the product.

| Company name: | | | | | | | | |
|--------------------------------|---------------------|---|----------------------|------------------------------------|----------|----------------------------|-------------------------|--|
| Contact person: | Name: | | | | | Tel: | | |
| | Fax:. | | | | | E-mail: | | |
| Ship method: | Shipping Collect #: | | | | | P.O.#: | | |
| Europe only: VAT | Γ Reg l | Number: | | | | USA only: □Tax | able □Non-taxable | |
| Customer ship to: | | | | Customer | | | | |
| | | | | | | | | |
| | ••••• | | | | | | | |
| PRODUCT IDEN | TIFIC | ATION | | | | | | |
| Product | Descr | ription | | Varian, Inc. Part Number | • | Varian, Inc. Serial Number | | |
| | | | | | | | | |
| | | | | | | | | |
| | | | • | | | · | | |
| TYPE OF RETURN | V (che | | box) | | _ | | | |
| ☐ Paid Exchange | ☐ Paid Repair | | | ☐ Warranty Exchange | , | | ☐ Loaner Return | |
| ☐ Credit | ☐ Shipping Error | | ☐ Evaluation Return | ☐ Calibration | | ☐ Other | | |
| HEALTH and SAF | ETY C | CERTIFICATION | | | | | | |
| Varian, Inc. cani | NOT A | CCEPT ANY BIOLO | | HAZARDS, RADIOACTIVE M | 1ATERIA | L, ORGANIC METAI | LS, OR MERCURY AT ITS | |
| FACILITY. CHECK Of | | | | NOT pumped or been exp | nosed ta | o any toxic or dang | erous materials in a | |
| quantity harm | ıful for | human contact. | | | | , | | |
| ☐ I declare that quantity harm | the ab Iful for | oove product(s) ha r human contact (| is (have) Must be | pumped or been exposed filled in): | to the f | ollowing toxic or d | angerous materials in a | |
| Print Name | | | Signature | | Date | | | |
| | | | | | | | | |
| | ı | PLEASE FILL IN | THF FA | ILURE REPORT SECTIO | ON ON | I THE NEXT PAG | F | |
| _ | | LE, WE THE III | | IZONZ NEI ONI BECITO | 2.4 011 | THE REAL TAG | <u>-</u> | |
| Do not write below | | | <i>c</i> . | ID # | | . | | |
| Nouncation (KA) #: | | ••••• | Custom | er ID #: | | Equipment #: | | |
| | | | A | august 2003 — Page 1 | of 2 | | | |





FAILURE REPORT

(Please describe in detail the nature of the malfunction to assist us in performing failure analysis):

TURBO PUMPS AND TURBOCONTROLLERS

| Claimed Defect | | Position | | Parameters | | | |
|-------------------------------|-----------------------|---------------|-------------------------------------|--------------------|-----------------------|--|--|
| ☐ Does not start | ☐ Noise ☐ Verti | | | Power: | Rotational Speed: | | |
| ☐ Does not spin freely | □ Vibrations | ☐ Horizontal | | Current: | Inlet Pressure: | | |
| ☐ Does not reach full speed | □ Leak | ☐ Upside-down | | Temp 1: | Foreline Pressure: | | |
| ☐ Mechanical Contact | ☐ Overtemperature | ☐ Other | | Temp 2: | Purge flow: | | |
| ☐ Cooling defective | ☐ Clogging | | | Operation Time: | | | |
| Describe Failure: | <u> </u> | | | | | | |
| | | | | | | | |
| Turbocontroller Error Message | :: | | | | | | |
| ION PUMPS/CONTROLLERS | | | VALVES/0 | COMPONENTS | | | |
| ☐ Bad feedthrough | ☐ Poor vacuum | | ☐ Main seal leak ☐ Bellows leak | | | | |
| □ Vacuum leak | ☐ High voltage proble | m | ☐ Solenoid failure ☐ Damaged flange | | | | |
| ☐ Error code on display | ☐ Other | | ☐ Damaged sealing area ☐ Other | | | | |
| Describe failure: | | | Describe failure: | | | | |
| Customer application: | | | Custome | er application: | | | |
| LEAK DETECTORS | | | Instrum | IENTS | | | |
| ☐ Cannot calibrate | ☐ No zero/high backgr | round | ☐ Gauge | tube not working | □ Display problem | | |
| □ Vacuum system unstable | ☐ Cannot reach test m | ode | ☐ Comm | nunication failure | Degas not working | | |
| ☐ Failed to start | ☐ Other | | ☐ Error o | code on display | | | |
| Describe failure: | | | Describe | | | | |
| Customer application: | | | Custome | er application: | | | |
| ALL OTHER VARIAN, INC. | | | DIFFUSIO | on Pumps | | | |
| ☐ Pump doesn't start | ☐ Noisy pump (describ | pe) | ☐ Heate | | ☐ Electrical problem | | |
| ☐ Doesn't reach vacuum | ☐ Overtemperature | | | ı't reach vacuum | ☐ Cooling coil damage | | |
| ☐ Pump seized | ☐ Other | | □ Vacuu | ım leak | ☐ Other | | |
| Describe failure: | | | Describe | e failure: | | | |
| Customer application: | | | Custome | er application: | | | |

Sales and Service Offices

Canada Central coordination through: Varian, Inc.

121 Hartwell Avenue Lexington, MA 02421 USA

Tel.: +1 781 861 7200 Toll-Free: +1 800 882 7426 Fax: +1 781 860 5437

China

Varian Technologies China, Ltd.

Room 1648 Central Tower South Wing Beijing Junefield Plaza No. 10 XuanWuMenWai Street Beijing 100052 P. R. China

Tel.: +86 (10) 6310 8550 Toll-Free: 800 820 6556 Fax: +86 (10) 6310 0141

France Varian s.a.

7 avenue des Tropiques Z.A. de Courtaboeuf - B.P. 12 91941 Les Ulis cedex

Tel.: +33 (0) 1 69 86 38 84 Fax: +33 (0) 1 69 86 29 88

Benelux Varian Vacuum Technologies

Herculesweg 8 4338 PL Middelburg The Netherlands Tel.: +31 118 671570

Fax: +31 118 671569

Germany & Austria Varian Deutschland GmbH

Alsfelder Strasse 6 Postfach 11 14 35 64289 Darmstadt Germany

Tel.: +49 (0) 6151 703 353 Fax: +49 (0) 6151 703 302

India

Varian India Pvt. Ltd.

205-A, "A" wing of Galleria 2nd floor, Hiranandani Gardens Powai, Mumbai-400 076 India

Tel.: +91 22 2570 8595/8597 Fax: +91 22 2570 8599 Mobile: +91 98 679 55969

Italy Varian, Inc.

via F.IIi Varian 54 10040 Leini, (Torino)

Italy

Tel.: +39 011 997 9111 Toll-Free: 00 800 234 234 00 Fax: +39 011 997 9350

Japan Varian Technologies Japan, Ltd.

8th Floor Sumitomo Shibaura Building 4-16-36 Shibaura Minato-ku Tokyo 108 Japan

Tel.: +81 3 5232 1253 Toll-Free: 0120 655 040 Fax: +81 3 5232 1710

Korea

Varian Technologies Korea, Ltd.

Shinsa 2nd Bldg. 2F 966-5 Daechi-dong Kangnam-gu, Seoul Korea 135-280 Tel.: +82 2 3452 2452 Toll-Free: 080 222 2452

Fax: +82 2 3452 2451

Mexico

Varian, S. de R.L. de C.V.

Concepcion Beistegui No 109 Col Del Valle C.P. 03100 Mexico, D.F.

Tel.: +52 5 523 9465 Fax: +52 5 523 9472

Taiwan

Varian Technologies Asia, Ltd.

14F-6, No. 77, Hsin Tai Wu Road, Sec. 1 Hsi chih, Taipei Hsien Taiwan, R.O.C.

Tel.: +886 2 2698 9555 Toll Free: 0800 051 342 Fax: +886 2 2698 96782

UK & Ireland Varian Ltd.

6 Mead Road Oxford Industrial Park Yarnton, Oxford OX5 1QU UK

Tel.: +44 (0) 1865 291570 Fax: +44 (0) 1865 291571

United States Varian. Inc

121 Hartwell Avenue Lexington, MA 02421 USA

Tel.: +1 781 861 7200 Toll-Free: +1 800 882 7426 Fax: +1 781 860 5437

Other Countries Varian Vacuum Technologies

via F.Ili Varian 54 10040 Leini, (Torino) Italy

Tel: (39) 011 997 9 111 Fax: (39) 011 997 9 350

Customer Support and Service:

North America

Tel: 1 (800) 882-7426 (toll-free) vtl.technical.support@varianinc.com

Europe

Tel: 00 (800) 234 234 00 (toll-free) vtl.technical.support@varianinc.com

Japan

Tel: (81) 3 5232 1253 (dedicated line) vtj.technical.support@varianinc.com

Korea

Tel (82) 2 3452 2452 (dedicated line) vtk.technical.support@varianinc.com

Taiwan

Tel: 0 (800) 051 342 (toll-free) vtw.technical.support@varianinc.com

Worldwide Web Site, Catalog and On-line Orders:

www.varianinc.com

Representatives in most countries

