



High Performance. Innovation. Reliability

Applications

The new Twistorr 304 FS represents a unique blend of performance and features that is perfectly suited for a wide range of applications:



Unmatched vacuum performance in its class, with TwisTorr stages optimized for H₂ compression, make it the ideal solution for demanding academic and research applications



Thanks to low vibration, low noise and high stability, the TwisTorr 304 FS meets the specific needs of Electron Microscopes



High throughput and optimized performance for light gases in routine applications meet the needs of the Instrumentation market



The TwisTorr 304 FS offers dry, clean vacuum for demanding industrial and semiconductor applications

A new category of Turbo Molecular Pumps

The TwisTorr 304 FS is a compact, reliable, energy efficient best-in-class 300 l/s Turbo drag package, with innovative, breakthrough technologies leading to outstanding performance, and designed for reliability, to meet highest quality standard



Agilent Floating Suspension

To ensure:

- Low vibration and acoustical noise
- Optimal working conditions for the bearings, extended operating life
- Exceptional stability for the very demanding SEM application



Proven best vacuum performance available,

with innovative TwisTorr stages to deliver:

- High pumping speed and compression ratios for Hydrogen and Helium
- High throughput, high foreline tolerance
- Low power consumption, low operating temperature

Features and Benefits

Feature	Advantage	User Benefit
Innovative TwisTorr technology	High compression ratio for light gases with very compact rotor design	Highest performance Minimal system footprint
High Foreline Tolerance	Small backing pump footprint	System downsizing (cost, dimensions)
Agilent Floating Suspension	Low vibration and acoustical noise Optimal bearing working conditions, extended operating life Vibration stability	Lowest noise Optimized CoO Minimun system downtime Constant performances overtime
Unique bearing & Dry lubrication concept	Maintenance Free Oil-free Any installation orientation	Hassle free operation No contamination risk User flexibility
Copper water cooling channel (optional)	No risk of corrosion Optimized heat transfer	Reduced water consumption and cost

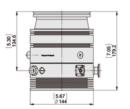


Vacuum Technology Leadership: Agilent Vacuum, formerly Varian, is the market leader in UHV since the invention of the Ion Pump in 1957, and in turbo pumping solutions for academic and research, analytical instrumentation and electron microscopy applications



Complete Solutions

Agilent Dry Primary Scroll Pumps are the ideal combination for backing Twistorr turbo pumps



Smallest Footprint

A unique solution in a smaller package than any Turbomolecular Pump available today



Advanced Electronics

- Complete system with Pump and Navigator on board controller
- Universal voltage rack type controller, with active gauge reading capability



User-friendly Interface

T-Plus software for full PC/Laptop control enables easy data download and graphical display

Agilent TwisTorr

The new molecular-drag technology

2013	 Agilent introduces the new TwisTorr 304 FS, with Agilent Floating Suspension 	
2010	 Agilent Technologies presents the new TwisTorr molecular drag technology based on its well-known hybrid Turbo Molecular Pump design, introducing a spiral drag section that achieves unmatched performance in both pumping speed and compression ratio in the most compact space available. New state-of-the-art electronics complete this industry leading Turbo Molecular Pump innovation 	
2004	 Varian develops a dedicated range of SEM products that meets the most stringent requirements of the industry 	
2003	 With the Turbo-V 2K-G Varian, now Agilent, introduces a fully integrated Turbo pumping system 	
1996	 Introduction by Varian of microprocessor-based on-board controller units: Navigator line, for computer driven plug-and-pump operation 	A-0
1991	 Varian introduces a new hybrid type Turbo Molecular Pump: one monolythic rotor provides both high speed (Turbo stages) and high foreline tolerance (MacroTorr stages) Use of ceramic ball bearings with life-time lubrication using a proprietary dry solid lubricant 	
1986	 Varian begins collaboration with Elettrorava for turbomolecular pump technology and know-how transfer 	The way

The new member of the TwisTorr Turbo Pumps family



Key Innovations

- New TwisTorr Molecular Drag Turbo pump technology
- Optimized clearances design
- Optimized thermal design, reducing rotor and bearings temperature
- New Agilent Floating Suspension
- Optimized bearings
- Noise <50 dB(A) at normal speed
- Vibration stability over time


www.agilent.com/chem/vacuum

What is TwisTorr?

Agilent TwisTorr Technology*

- Pumping effect is created by a spinning rotor disk which transfers momentum to gas molecules.
- Gas molecules are forced to follow spiral groove design on the stator. The specific design of the channel ensures constant local pumping speed and avoids reverse pressure gradients, minimizing power consumption.

(*) US Patents applications 12/343961 and 12/343980, 24 Dec. 2008.





Centripetal pumping action

Lower surface area of rotating disk transfers momentum to gas molecules

Spiral groove design on the upper section of the TwisTorr stator causes a **centripetal** pumping action (**Blue** colored gas flow)

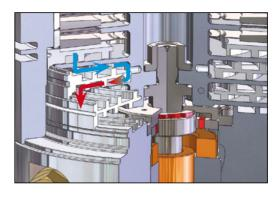
Centrifugal pumping action

Upper surface area of rotating disk transfers momentum to gas molecules

Spiral groove design on the lower section of the TwisTorr stator causes a **centrifugal** pumping action (**Red** colored gas flow)

Loading Edge Performance

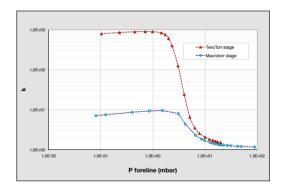
- The TwisTorr Pumps offer the highest pumping speed in their category for all gases.
- The state of the art TwisTorr technology also achieves the highest compression ratios for light gases in a commercially available Turbo Molecular Pump.
- While offering the highest performance, average power consumption by the new drag section design is reduced by at least 20% compared with previous designs.



Gas flow in
centripetal and
centrifugal
direction
through TwisTorr
channels

Space Saving Design

- Our rotor is based on the proven Agilent monolithic rotor design which positions the TwisTorr Stator between two smooth spinning disks and therefore exploits the pumping action by both disk surfaces in series.
- The double-sided spiral groove design on the TwisTorr stators combines centripetal and centrifugal pumping action in series, greatly reducing the size of the drag section.

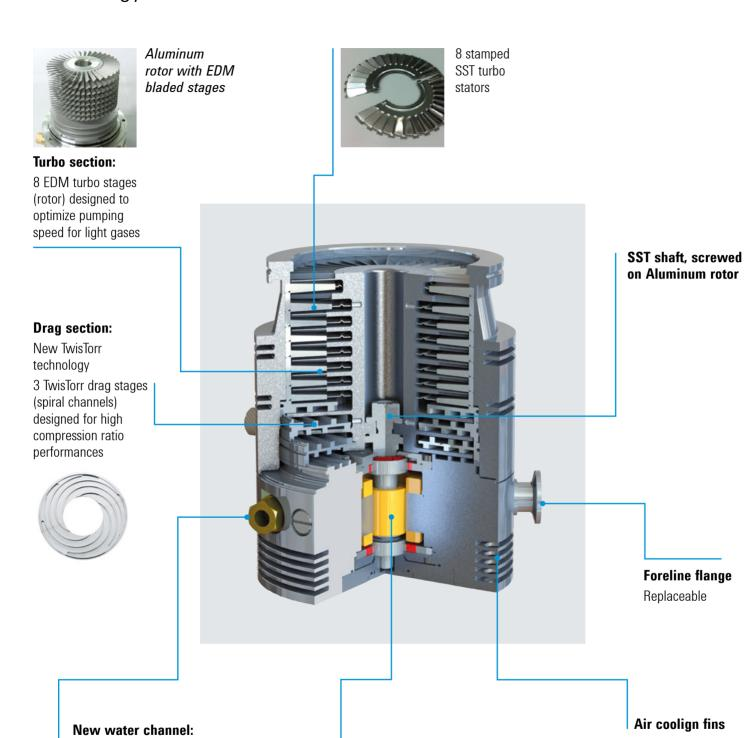


Compression ratio

 Compression ratio for N₂ of a single TwisTorr stage can increase up to a factor of 100 with respect to a MacroTorr stage of the same space and rotor speed, without reducing foreline tolerance and pumping speed.

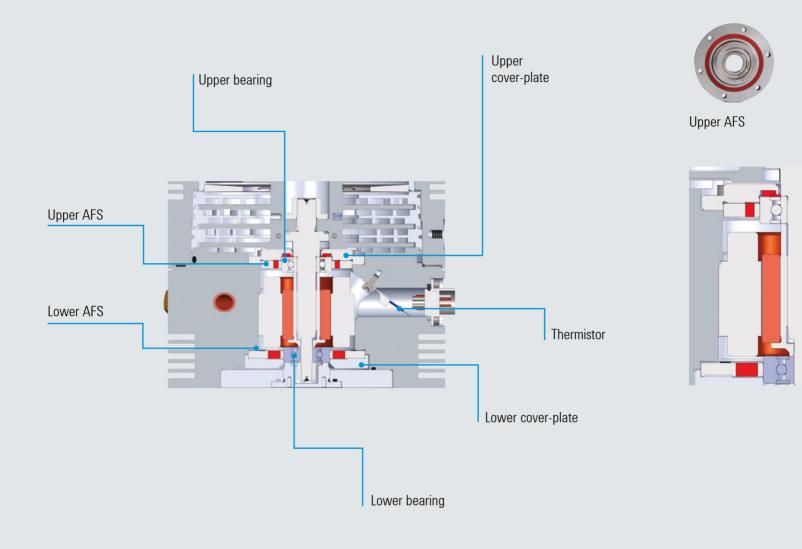
Technology and Innovation

mandrel-fitted copper pipe



Electric motor

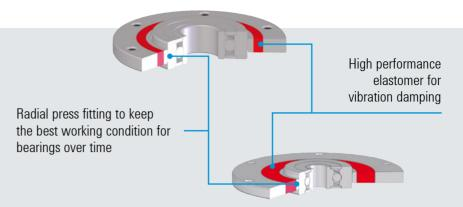
Agilent Floating Suspension

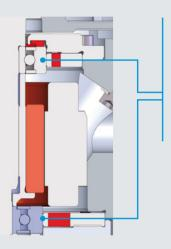


Mechanical Design

SST shaft screwed on Al rotor to provide rotor stability (bending effect, behaviour under external shock loads) Agilent Floating Suspensions (AFS)

- AFS geometrical precision to guarantee bearing alignment
- Designed radial stillness to op timize rotor dynamic behaviour and acoustic noise
- Lower AFS acts as an axial spring to provide bearing's constant perload and rotor axial positioning
- Thermal stability
- Vibration stability over time

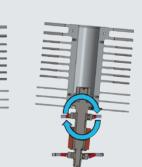




- AFS geometrical precision guarantees perfect bearings alignment
- Designed radial and axial stiffness, optimized rotor dynamic behaviour and acoustic noise
- Lower AFS acts as an axial spring providing bearing's preload and rotor axial positioning
- Thermal stability



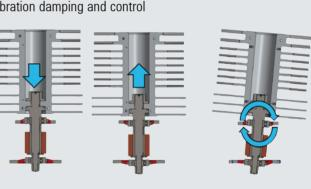
Floating rotor to improve vibration damping and control



Axial bearings pre-load

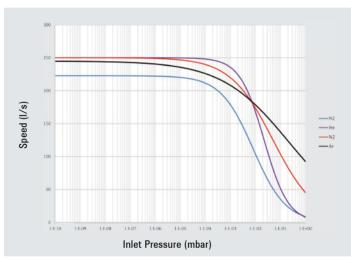




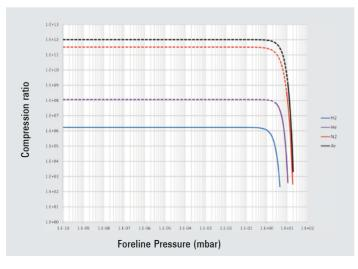




Pumping Speed



Compression Ratio



Technical Specifications

· ·		
Pumping speed	ISO 100 / CF 6"	ISO 160 / CF 8"
N ₂	250 l/s	250 l/s
He	255 l/s	255 l/s
<u>H2</u>	220 l/s	220 l/s
Ar	250 l/s	250 l/s
Gas throughput at full rotational speed	Ambient Temp. (25°C)	Water Temp. (25°C, 50 I/h)
(with recommended forepump) N ₂	170 sccm	170 sccm
Ar	110 sccm	110 sccm
	-	110 300111
Compression ratio & Foreline Tole		> 10b
N ₂	> 1 x 10 ¹¹	>10 mbar
He H ₂	> 1 x 10 ⁸ 1.5 x 10 ⁶	>10 mbar >4 mbar
	> 1 x 10 ¹¹	>4 mbar >10 mbar
Ar	> 1 X 1U''	>10 mbar
Base pressure with recommende forepump (5 m³/h)	d < 1 x 10 ⁻¹⁰ mbar (<	< 1 x 10 ⁻¹⁰ Torr)
Inlet flange	CFF 8" O.D. ISO 160	
	CFF 6" O.D. ISO 10	
Foreline flange	KF16 NW (KF25 - optional)	
Rotational speed	60000 rpm (1010 Hz driving frequency)	
Start-up time	< 3 minutes	
Recommended forepump	mechanical:	Agilent DS 102
necommended forepump	dry pump:	Agilent SH 110
0	<u> </u>	7 tg.10111 011 110
Operating position	Any	
Operating ambient temperature	+5 °C to +35 °C	
Relative humidity of air	0 - 90 % (not condensing)	
Bakeout temperature	80 °C at inlet flange max (ISO flange) 120 °C at inlet flange max (CFF flange)	
Lubricant	Permanent lubricat	tion
Cooling requirements	Forced air (5- 35 °C ambient temperature) Water (mandatory if ambient temperature > 35 °C)	
Coolant water	Minimum flow: 50 I/h (0.89 GPM) Temperature: +15 °C to +30 °C Pressure: 3 to 5 bar (45 to 75 psi)	
Noise Pressure level		
_	< 50 dB(A) at 1 meter -40° C to +70° C	
Storage temperature		
Max altitude	3000 m	
Weight kg (lbs)	Pump ISO 100	5.5 kg (12.3)
	Pump CFF 6"	7.5 kg (16.5)
	Pump ISO 160	5.7 kg (12.6)
	Pump CFF 8"	9.7 kg (20.9)

Conformity to norms

61326-1
DIR 2006/42/CE
DIR 2011/65/EU

Ordering Information

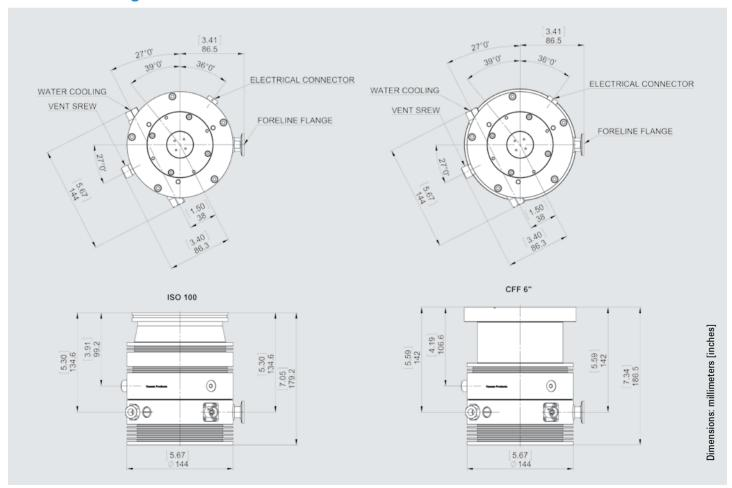
Pumps		Configuration Options
TwisTorr 304 FS ISO100	w/ water cooling	X3500#11#20
TwisTorr 304 FS CF6"	w/ water cooling	X3500#11#21
TwisTorr 304 FS ISO160	w/ water cooling	X3500#11#22
TwisTorr 304 FS CF8"	w/ water cooling	X3500#11#23
TwisTorr 304 FS ISO100	w/o water cooling	X3500#10#20
TwisTorr 304 SF CF6"	w/o water cooling	X3500#10#21
TwisTorr 304 FS ISO160	w/o water cooling	X3500#10#22
TwisTorr 304 FS CF8"	w/o water cooling	X3500#10#23
TwisTorr 304 FS ISO100 S	F w/ water cooling	X3500#11#24

Controllers	Part Numbers
TwisTorr 304 FS on board controller 24 Vdc	X3507-64002
TwisTorr 304 FS on board controller 100-240 Vac	X3507-64003
TwisTorr 304 FS AG rack controller with RS232/485	X3506-64002
TwisTorr 304 FS AG rack controller with Profibus	X3506-64003

Accessories	Part Numbers
Mains cable NEMA plug, 3 m long	9699958
Mains cable European plug, 3 m long	9699957
Serial cable and T-plus Software	9699883
Inlet Screen ISO100	X3500-68000
Inlet Screen CFF 6"	9699302
Inlet Screen ISO160	X3500-68001
Inlet Screen CFF 8"	9699304
Water cooling kit	9699337

Accessories	Part Numbers
Plastic water cooling kit	9699347
Air cooling kit for On board controller	X3500-68010
Fan extension cable for On board controller	9699949
Air cooling kit for rack AG controller	X3500-68011
Fan extension cable for rack AG controller	9699940
Bracket for On board controller side mounting	X3500-68012
Vibration isolator ISO 100	9699344
Vibration isolator CF 6"	9699334
Vibration isolator ISO 160	9699345
Vibration isolator CF 8"	9699335
Vibration isolator ISO 100 IDX	9699396
Vent flange, NW 10 KF / M8	9699108
Delay vent valve 1.2 mm orifice	X3505-68000
Delay vent valve 0.5 mm orifice	X3505-68001
Vent valve N.O. for rack AG controller (0.5 mm)	9699844
Vent valve for on-board controller (1.2 mm)	9699834
Vent valve for on-board controller (0.5 mm)	9699834M006
Purge valve 10 SCCM NW16KF - M12	9699239
Purge valve 10 SCCM ¼ Swagelok - M12	9699240
Purge valve 20 SCCM NW16KF - M12	9699241
Purge valve 20 SCCM 1/4 Swagelok - M12	9699242
Purge valve 10 SCCM ¼ Swagelok - ¼ Swagelok	9699232
Purge valve 20 SCCM ¼ Swagelok - ¼ Swagelok	9699236
Foreline flange KF25 ¼ gas	9699130
Active Gauges	Ask Agilent for details

Outline Drawing



Service & Support



ADVANCE EXCHANGE

To maximize uptime, and for those occasions where you cannot afford stopping your process, Agilent offers exchange units for advanced shipment, with pumps which are rebuilt to as-new specs and latest revision level. As soon as requested, your order can be processed within 24

REPAIR

Agilent products offer unmatched reliability, performance and cleanliness. Production requirements, however, inevitably create, over time, the need for maintenance and repair. Timely repair at Agilent will keep your products performing at an outstanding level all the time.

UPGRADE

Designed for customers who want replace a unit with a newest technology product. We rebuild these products to as-new specifications, with a full 12-month warranty.level all the time.

Agilent Technologies

United States

Agilent Technologies 121 Hartwell Avenue, Lexington MA 02421, USA Tel: +1 781 861 7200 Fax: +1 781 860 5437 Toll free: +1 800 882 7426 vpl-customerservice@agilent.com

Beijing Office

Agilent Technologies (China) Co. Ltd No.3, Wang Jing Bei Lu, Chao Yang District, Beijing, 100102, China Tel: +86 (0)10 64397888 Fax: +86 (0)10 64391318 Toll free: 800 820 3278

Shanghai Office

Agilent Technologies 2F, Building 4, No.690 Bibo Road, Zhangjiang Hi-Tech Park, Pudong District, Shanghai, 201203, China Tel. +86 (0)21 38507688 Fax: +86 (0)21 50278465

vacuum.cnmarketing@agilent.com

vpc-customerservice@agilent.com

Toll free: 800 820 3278 **Guangzhou Office**

Agilent Technologies Unit 08, 66/F, Citic Plaza, 233 Tian He Bei Rd Guangzhou, 510613, China Tel: +86 (0)20 38113988 Fax: +86 (0)20 86695861 Toll free: 800 820 3278

Shenzhen Office

Agilent Technologies 3/F Dutyfree Business Bldg. No.6, 1st Fu Hua Road, Futian CBD, Shenzhen, 518048 Tel: +86 (0)755 83079588 Fax: +86 (0)755 82763181 Toll free: 800 820 3278

Agilent Technologies Brasil Avenida Marcos Penteado de Ulhoa Rodrigues, 939 - 6° andar Castelo Branco Office Park Torre Jacarandá - Tamboré Barueri, Sao Paulo CEP: 06460-040 Toll free: 0800-728-1405

Benelux

Agilent Technologies Netherlands BV Groenelaan 5, 1186 AA Amstelveen The Netherlands Tel: +31 20 547 2000 Fax: +31 20 547 2093

Agilent Technologies Parc Technopolis - Z.A. de Courtaboeuf 3. avenue du Canada - CS 90263 91978 Les Ulis cedex. France Tel: +33 (0) 1 64 53 61 15 Fax: +33 (0) 1 64 53 50 01 vpf.sales@agilent.com

Germany and Austria

Agilent Technologies Sales & Services GmbH & Co. KG Lyoner Str 20 60 528 Frankfurt am Main, Germany

Tel: +49 69 6773 43 2230 Fax: +49 69 6773 43 2250

Agilent Technologies India Pvt. Ltd. G01. Prime corporate Park, 230/231, Sahar Rd., Opp. Blue Dart Centre, Andheri (East), Mumbai, 400 099 India Tel: +91 22 30648287/8200 Fax: +91 22 30648250 Toll free: 1800 113037

Agilent Technologies Italia SpA via F.IIi Varian 54 10040 Leini, (Torino), Italy Tel: +39 011 9979 111 Fax: +39 011 9979 350 Toll free: 00 800 234 234 00 vpt-customerservice@agilent.com

Japan

Agilent Technologies Japan, Ltd. 8th Floor Sumitomo Shibaura Building 4-16-36 Shibaura Minato-ku Tokyo 108-0023, Japan Tel: +81 3 5232 1253 Fax: +81 3 5232 1710 Toll free: 0120 655 040 vpj-customerservice@agilent.com

Korea

Agilent Technologies Korea Ltd. Shinsa 2nd Bldg. 1F, 966-5 Daechi-dong Kangnam-gu, Seoul, Korea 135-280 Tel: +82 (0)2 2194 9449 Fax: +82 (0)2 3452 3947 Toll free: 080 222 2452 vpk-customerservice@agilent.com

Mexico

Agilent Technologies Concepcion Beistegui No 109 Col Del Valle, C.P. 03100, Mexico, D.F. Tel: +52 5 523 9465 Fax: +52 5 523 9472

Singapore

Agilent Technologies Singapore Pte Ltd. No.1 Yishun Avenue 7, Singapore 768923 Tel: +65 6215 8045 Fax: +65 6754 0574 Toll free: 1 800 2762622

vps-customerservice@agilent.com

Southeast Asia

Agilent Technologies Sales Sdn Bhd Unit 201, Level 2 uptown 2, 2 Jalan SS21/37, Damansara Uptown 47400 Petaling Jaya, Selangor, Malaysia Tel: +60 3 7712 6106 Fax: +60 3 6733 8121 Toll free: 1 800 880 805 vps-customerservice@agilent.com

Agilent Technologies Taiwan Limited 20 Kao-Shuang Road Ping-Chen City Tao-Yuan Hsien. 32450 Taiwan, R.O.C. Tel: +886 3 4959004 Toll free: 0800 018 768 vpw-customerservice@agilent.com

UK and Ireland

Agilent Technologies UK Ltd. 6 Mead Road, Oxford Industrial Park Yarnton, Oxford OX5 1QU, UK Tel: +44 (0) 1865 291570 Fax: +44 (0) 1865 291571





